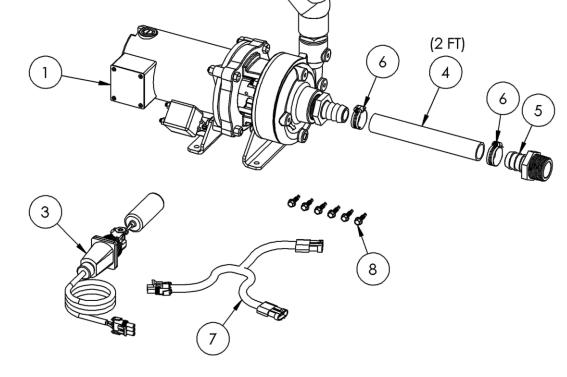
## **MUST HAVE GROUP 24 BATTERY INSTALLED TO USE PUMP**

WASTE PUMP INSTALLATION DOCUMENT: PART NUMBER 125097

6	8	124985	SCREW,1/4 X 1 HWH TEKS 3
1	7	107155	HARNESS, WASTE PUMP OUT
4	6	102857	CLAMP, HOSE #20 SS
1	5	125861	FTTG, BARB 1-1/4 P X 1 H PVC
6 FT	4	106035	HOSE, WTR 1 IN HRZ 100 FT BULK
1	3	105753	ASSY, LEVEL SENSOR SHUTOFF WASTE
1	2	124883	ASSY, VALVE BRACKET
1	1	124889	ASSY, PUMP OUT
QTY	ITEM	PART NO.	DESCRIPTION

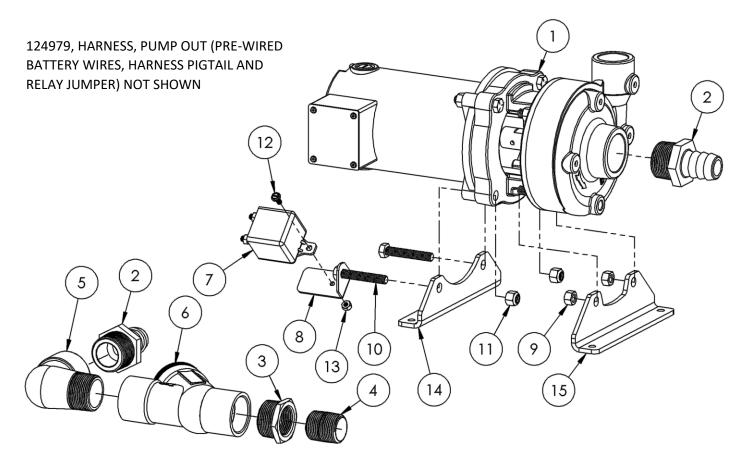


6

(4 FT)

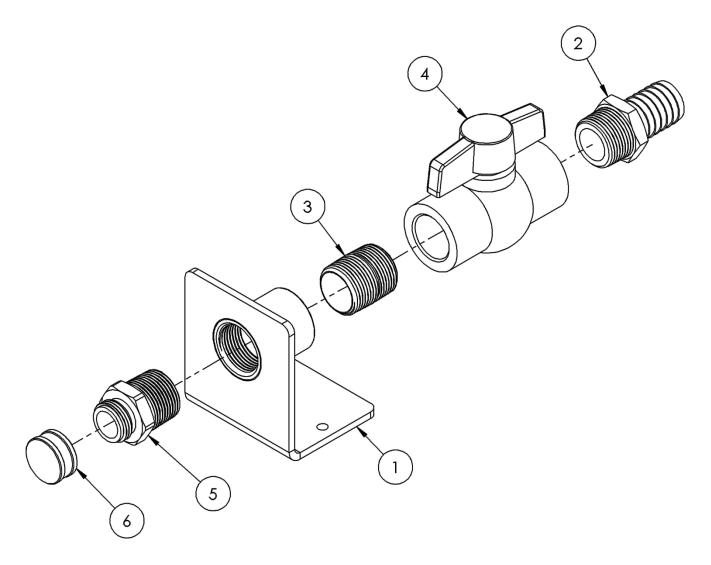
2

## 124889, ASSEMBLY, PUMP OUT



15	125979	PNL, PUMP MOUNT FRONT SUPPORT
14	125980	PNL, PUMP MOUNT REAR SUPPORT
13	109662	NUT, 10-32 NYLOK SS
12	123600	SCREW, MACH 10-32 X 1/2 HSWH ZP
11	109391	NUT, 3/8-16 NYLOK SS
10	125850	BOLT, TAP 3/8-16 X 2-1/4 HXHD SS
9	125067	NUT, 3/8-16 ZP
8	124980	PNL, RELAY BRACKET
7	124981	RELAY, 12V 200A
6	125677	CHECK VALVE, BALL 1-1/4 NPT PVC
5	125862	ELL, STREET 1-1/4 NPT POLY
4	125458	NIPPLE, 1.0 NPT CLOSE BRASS
3	125457	BUSHING, 1.25 NPT X 1 FNPT BRASS
2	125861	FTTG, BARB 1-1/4 P X 1 H PVC
1	124894	PUMP, 12V DC CENTRIFUGAL
ITEM	PART NO.	DESCRIPTION
	14   13   12   11   10   9   8   7   6   5   4   3   2   1	14   125980     13   109662     12   123600     11   109391     10   125850     9   125067     8   124980     7   124981     6   125677     5   125862     4   125458     3   125457     2   125861     1   124894

## **124883 VALVE BRACKET ASSEMBLY**



1	6	102527	CAP, GARDEN HOSE 3/4 BRASS
1	5	124987	FTTG, GRDN HOSE 1 NPT X 3/4 H BRASS
1	4	124888	VALVE, BALL 1.0 FNPT PVC
1	3	125458	NIPPLE, 1.0 NPT CLOSE BRASS
1	2	121755	FTTG, BARB 1 P X 1 H BRASS
1	1	124884	WMT, VALVE BRACKET
QTY	ITEM	PART NO.	DESCRIPTION